



FRAME MATERIAL: STEEL WHEELS: PNEUMATIC

BRAKE: NO

LOAD CAPACITY: 1,000 LBS.

WEIGHT: 67 LBS. WIDTH: 25-1/2" DEPTH: 19-3/4" HEIGHT: 52"

LOCKING CHIME HOOK "L" AS SUFFIX FIBER CHIME HOOK "F" AS SUFFIX CABLE CHIME HOOK "C" AS SUFFIX PLASTIC CHIME HOOK "P" AS SUFFIX

PROPRIETARY AND CONFIDENTIAL

THE INFORMATION CONTAINED IN THIS DRAWING IS THE SOLE PROPERTY OF VALLEY CRAFT. ANY REPRODUCTION IN PART OR AS A WHOLE WITHOUT THE WRITTEN PERMISSION OF VALLEY CRAFT IS PROHIBITED.

UNLESS OTHERWISE SPECIFIED:

DECIMALS 2 PLACES ±0.01 3 PLACES ±0.005 ANGLE ±1°

GRIND/SAND SHARP EDGES .015 MAX DOES NOT APPLY TO DRILLED HOLE DIA

| DOES NOT APPLY TO DRILLED HOLE DIA | | | |
|------------------------------------|------|------------|---|
| | NAME | DATE | 9 |
| DRAWN | DN | 04/17/2019 | |
| CHECKED | | | 4 |
| ENG APPR. | | | S |



2001 South Hwy. 61, Lake City, MN 55041-9555, U.S.A.

TITLE: TRK-DRUM/600SA STD CH

CITE PART NO.

| SIZE | 1 4 |
|------|-----|
| | |
| А | MAI |

F81600A9

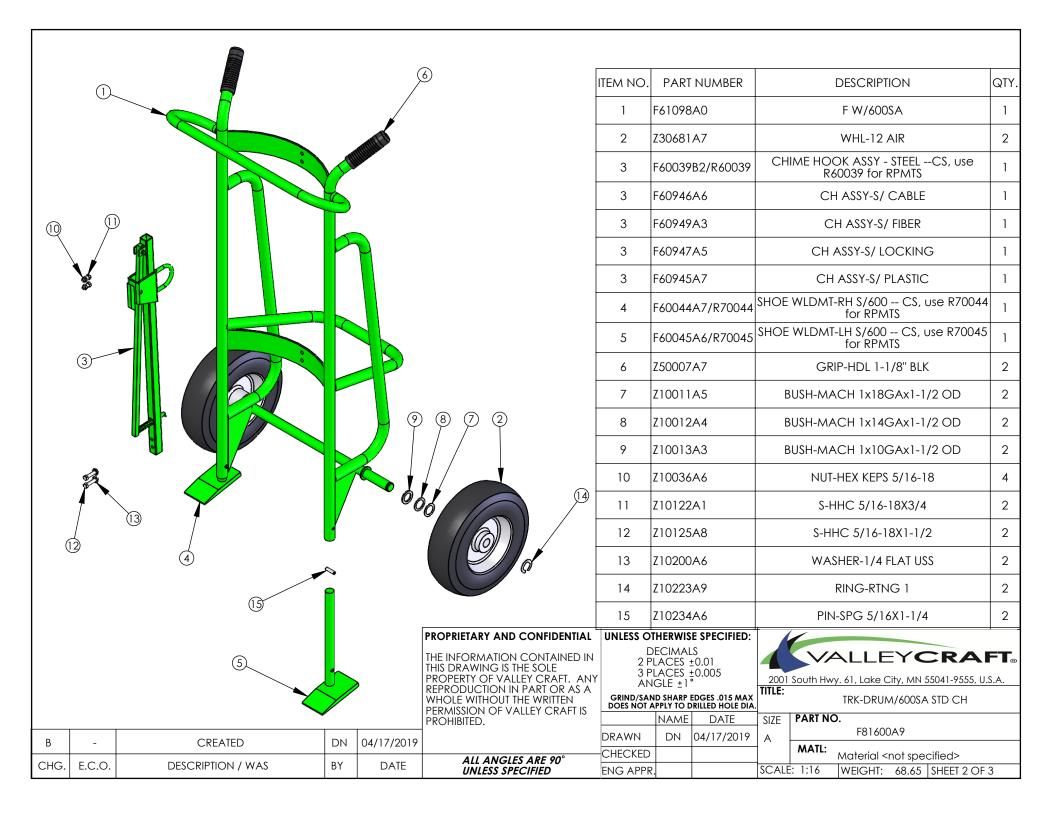
Material <not specified>

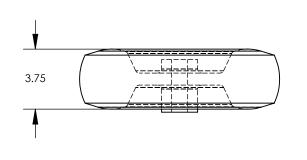
 B
 CREATED
 DN
 04/17/2019

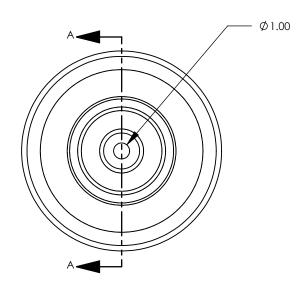
 CHG.
 E.C.O.
 DESCRIPTION / WAS
 BY
 DATE

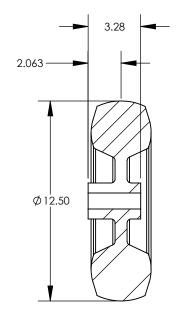
ALL ANGLES ARE 90° UNLESS SPECIFIED

SCALE: 1:16 WEIGHT: 68.65 SHEET 1 OF 3











TIRE SIZE: 12 - 1/2 X 3 - 3/4 1. (4.1/3.5 - 6)

TREAD PATTERN: SAWTOOTH 3. WHEEL MATERIAL: RUBBER

LOAD CAP./WHEEL: LOAD RANGE "B"

5. WEIGHT/WHEEL: 7# OVERALL HUB WIDTH: 3.28 6.

7. OFFSET CENTER OF

WHEEL TO END OF HUB: 2 - 1/16 8. **HUB MATERIAL:** STEEL 9. **BEARING TYPE:** BALL 10. **BORE OR AXLE SIZE:**

HUB COLOR: **SILVER** 11. 12. **GREASE ZERK:** NO

VENDOR: HOOSIER #869H34-82 13.

| Item Number | Part Number | Description | | Qty. |
|-------------|-----------------------|-----------------|-----|------|
| 1 | Z30007A9 | TIRE-AIR 12 | | 1 |
| 2 | Z30008A8 | TUBE-AIR 12 | | 1 |
| 3 | Z30002A4 | BEARING-FLG 1/R | PMT | 2 |
| В | DRAWN FROM CADKEY PBS | | 1/ | |

| В | | DRAWN FROM CADKEY | PBS | 1/08 | |
|------|--------|-------------------|-----|------|--|
| CHG. | E.C.O. | DESCRIPTION / WAS | BY | DATE | |

PROPRIETARY AND CONFIDENTIAL

THE INFORMATION CONTAINED IN THIS DRAWING IS THE SOLE PROPERTY OF VALLEY CRAFT. ANY REPRODUCTION IN PART OR AS A WHOLE WITHOUT THE WRITTEN PERMISSION OF VALLEY CRAFT IS PROHIBITED.

ALL ANGLES ARE 90° UNLESS SPECIFIED

UNLESS OTHERWISE SPECIFIED:

3

DECIMALS 2 PLACES ±0.01 3 PLACES ±0.005 ANGLE ±1°

GRIND/SAND SHARP EDGES .015 MAX

| DOES NOT AFFET TO DRILLED HOLE D | | | |
|----------------------------------|--------|------|---|
| | NAME | DATE | |
| DRAWN s | alvopb | 1/08 | |
| CHECKED | | | |
| ENG APPR. | | | Ī |



2001 South Hwy. 61, Lake City, MN 55041-9555, U.S.A.

WHL-12 AIR

SIZE PART NO. Z30681A7

MATL:

TITLE:

SCALE: 1:6 WEIGHT: 12.53 SHEET 3 OF 3